

### ADVANCE INFORMATION February 2004

# ADC081000 8-Bit, 1 GSPS A/D Converter with Internal Reference and Sample-and-Hold

### **General Description**

NOTE: This product is currently in development. - ALL specifications are design targets and are subject to change.

The ADC081000 is a low power, high performance CMOS analog-to-digital converter that digitizes signals to 8 bits resolution at sampling rates up to 1.6 GSPS while consuming a typical 1.4 Watts from a single 1.9 Volt supply at 1.0 GSPS. This device is guaranteed to have no missing codes over the full operating temperature range. The unique folding/interpolating architecture, the fully differential comparator design and the innovative design of the internal sample-and-hold amplifier enable a very flat SINAD/ENOB response beyond Nyquist, producing a high 7.5 ENOB with a 100 MHz input signal and a 1 GHz sample rate. Output formatting is offset binary coding with LVDS digital outputs compliant with IEEE 1596.3-1996, with the exception of a reduced common mode voltage of 0.8V.

The converter has a 1:2 demultiplexer that feeds two LVDS buses and reduces the output data rate on each bus to half the sampling rate. The data on these buses are interleaved in time to provide a 500 MSPS output rate per bus and a combined output rate of 1 GSPS.

Setting the PD (Power Down) pin high places the converter into an inactive power down state, where it typically consumes less than 5 mW.

The ADC081000 is available in a 128-lead exposed pad LQFP and operates over the industrial (-40°C  $\leq$  T\_A  $\leq$  +85°C) temperature range.

### Features

- Internal Sample-and-Hold
- Single +1.9V ±0.1V Operation
- Adjustable Output Levels
- Guaranteed No Missing Codes
- Low Power Standby Mode

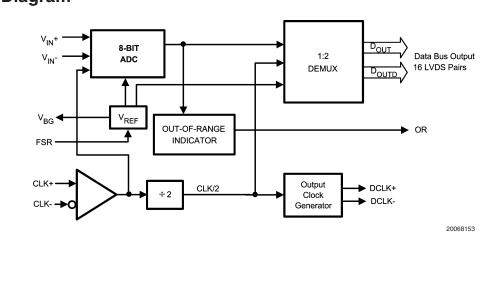
### **Key Specifications**

#### Resolution 8 Bits Max Conversion Rate 1 GSPS (min) No Missing Codes Guaranteed ENOB @ 100 MHz Input 7.5 Bits (typ) DNL ±0.25 LSB (typ) Conversion Latency 7/8 Clock Cycles PSRR 40 dB (typ) Power Consumption - Operating 1.4 W (typ) - Power Down Mode 5 mW (typ)

### Applications

- Direct RF Down Conversion
- Digital Oscilloscopes
- RADAR / SONAR / ECM
- Satellite Set-top boxes
- WLANs
- Communications Systems
- Test Instrumentation

# Block Diagram




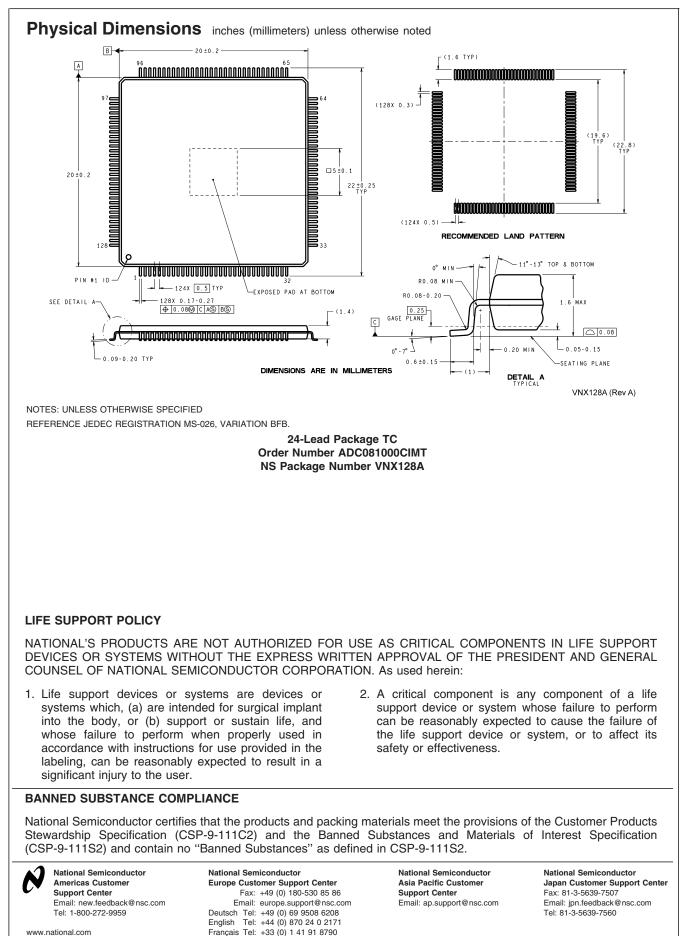
ADC081000

# **Ordering Information**

Extended Commercial Temperature Range (-40°C < T <sub>A</sub> < +85°C)	NS Package
ADC081000CIYB	128-Pin Exposed Pad LQFP
ADC081000LEVAL	Evaluation Board

## Pin Configuration





ADC081000 8-Bit, 1 GSPS A/D Converter with Internal Reference and Sample-and-Hold

National does not assume any responsibility for use of any circuitry described, no circuit patent licenses are implied and National reserves the right at any time without notice to change said circuitry and specifications.